
Standardized Metrics for Textbook Analytics

David Ashman

Chief Architect


david.ashman@blackboard.com

Blackboard




» " ... + ; » » (a)

- What have I read?
- How much time did I spend?
- What notes and highlights do I have?
- How many readers have a book?
- How many institutions are using it?
- What chapters are they reading?
- What searches are they doing?
- Which instructors are using the content?
- Is the content pedagogically effective?
- Is the content engaging?



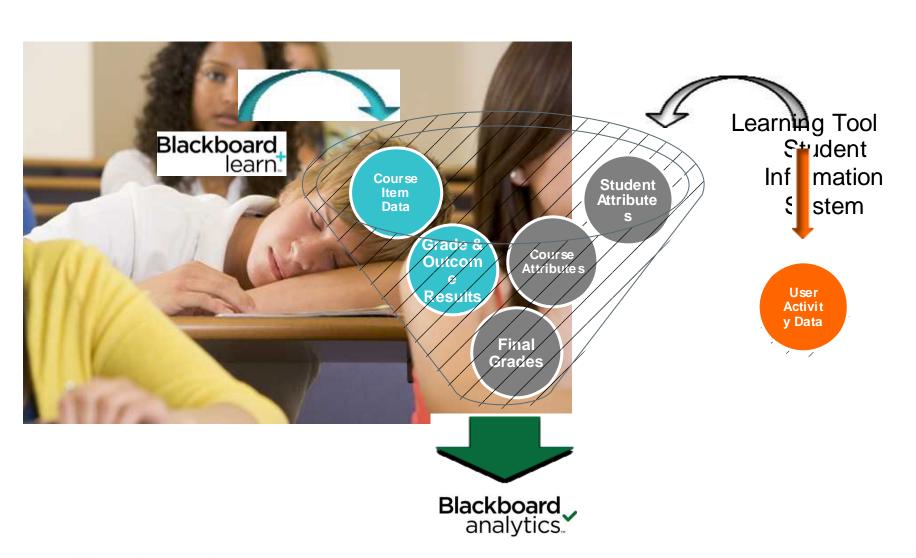






- Chapter, page and block use
- Annotations and comments
- Media Usage
- Search and reference
- Time on task





Blackboard

4



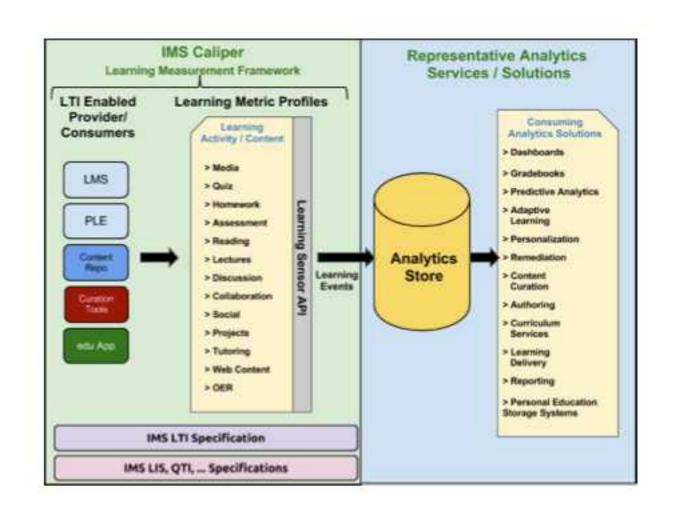


- Few chapters read
- High activity in supporting LMS tools
- Frequent LMS logins and high time on task
- Financial difficulties
- English is not primary language
- Recently moved to the school



- Hollywood Principle
- More efficient for incremental change
- Simple "consumers"
- Inefficient for historical and structured data
- Chatty
- Complex "producer" that must notify








- More control over data volume
- Simple "producers"
- Complex "consumer" that must poll
- Redundant data transfers are common

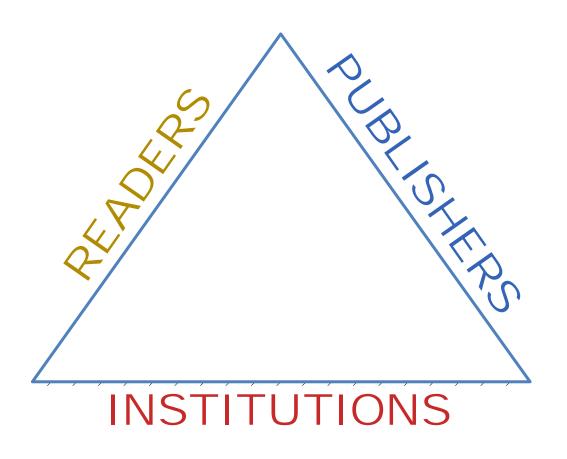




FINANCE









Questions?

david.ashman@blackboard.com